

Functional Safety

Yaskawa Electric America Training Café

Today's topic is

Functional Safety Standards & Safe Disable Inputs

Presenter is Joe Pottebaum Senior Applications Engineer

To make this Café enjoyable for all, please follow these tips on web class etiquette.

Please do not put us on hold. Others will hear the hold music. Do not use a speaker phone. Background noise can be heard. Don't be shy, we welcome comments and questions. (Press *6* to mute or unmute your phone) Questions not answered during the Café can be emailed to training@yaskawa.com or can be entered into the survey at the end of the class.

4/22/2010

Functional Safety & Safe Disable Inputs

'English' Definition - Safety

YASKAWA Yaskawa Training Cafe



- the state of being safe; freedom from the occurrence or risk of injury, danger, or loss.
- 2. the quality of averting or not causing injury, danger, or loss.
- 3. a contrivance or device to prevent injury or avert danger.

safety. Dictionary.com. Dictionary.com Unabridged (v 1.1). Random House, Inc. http://dictionary.reference.com/browse/safety (accessed: April 21, 2009).

YASKAWA Safety Standard's Definition of Safety

Yaskawa Training Cafe

'Safety' = Freedom from Unacceptable Risk

What makes risk acceptable? Who determines?

4/22/2010

Functional Safety & Safe Disable Inputs 3



Determination of Risk Acceptability

Individuals and Society determine what risk is acceptable.

Standards, Codes and Laws reflect those expectations.

4/22/2010

Functional Safety & Safe Disable Inputs

4





Make each piece of equipment safe by constructing it according to appropriate standards (UL, CSA, etc.).
Slather it with warning labels.
Install it according to code (NEC).
Train operators in its proper safe use.

Assume operators will always follow safe practice.

History: IEC 61800-5-1

LITTY

6

61800-5-1 © IEC:2003

YASKAWA

Yaskawa Training Cafe

- 3 -

CONTENTS

FO	REWORD	7
1	Scope	9
2	Normative references	9
3	Terms and definitions	15
	3.1 System	15
	3.2 General	15
4	Protection against electric shock, thermal, and energy hazards	27
	4.1 General	27
	4.2 Protection against electric shock	
	4.3 Protection against thermal hazards	
	4.4 Protection against energy hazards	87
5	Test requirements	
	5.1 General	
	5.2 Test specifications	
6	Information and marking requirements	
	6.1 Conoral	120
4/22/2	010 Functional Safety & Safe Disable	

Inputs

History: NFPA 70 = NEC

Searc

Yaskawa Training Cafe

YASKAWA

Address 🙆 http://www.nfpa.org/aboutthecodes/list_of_codes_and_standards.asp



National Fire Protection Association

The authority on fire, electrical, and building safety

Sign-in	Join / R	enew	My Profile	Catalog	News	s & Publications	About
CODES & STAN	IDARDS	SAFET	Y INFORMATION	TRAININ	G	RESEARC	ж

» 1 - 99	Search by Document Number or Title or Revision Cycle:				
» 100 - 199	Document #:	Title:	t	Cycle:	
» 200 - 299	<u> </u>	(enter a phrase or	r a comma-separated list of keywords)		
» 300 - 399		Search	Show All Documents		
> 400 - 499		Jouren	Show An Documents		
> 500 - 599	All NFPA Codes	and Standards:			
» 600 - 699	Facilities				
» 700 - 799	NFPA 68 Standard on Explosion Protection by Deflagration Venting				
> 800 - 899	<u>NFPA 69</u>	Standard on Explosion Prevention	i Systems		
> 900 - 999	<u>NFPA 70</u>	National Electrical Code®			
> 1000 - 1099	NFPA 70A	National Electrical Code® Require	ements for One- and Two-Family Dw	/ellings	
> 1100 - 1199	NFPA 70B	Recommended Practice for Electr	rical Equipment Maintenance		
1200 - 1299	NFPA 70E K	Standard for Electrical Safety in the	e Workplace®		
> 1400 - 1499					
> 1500 - 1599	<u>NFPA 73</u>	Electrical Inspection Code for Exis	ating Dwellings		
1600 - 1699	<u>NFPA 75</u>	Standard for the Protection of Infor	rmation Technology Equipment		
010	Functi	ional Safety & Safe Disa	able		
10	Funcu	Inputs	aDIE		



Traditional Equipment Safety Standards

8

Historical Equipment Safety Concerns: Don't Start Fires Don't Electrocute Anybody

4/22/2010

Functional Safety & Safe Disable Inputs



Safe is Safe, Right?

A system comprising all safe components can still function in an unsafe manner.

電動閘門隨時開啓 過往行人請勿靠近 ELECTRIC GATE WILL OPEN ANYTIME ALL PEDESTRIAN PLEASE STAY CLEAR

4/22/2010

Functional Safety & Safe Disable Inputs

9

Equipment Safety vs. Functional Safety

Equipment Safety

YASKAWA

Yaskawa Training Cafe

- Is the individual piece of equipment safe?
- Is electrical insulation adequate?
- Is the ground wire fat enough?
- Is the door interlocked with the circuit disconnect?
- Etc. etc. etc.
- Meet UL, CSA, CE, etc.

Functional Safety

- Will the machine as a whole always function safely?
- Can this be guaranteed to within an acceptable level of risk?



Drive is Only a Component

Yaskawa Training Cafe

No matter how big they are, Yaskawa Drives are only Components in the Safety System.

4/22/2010

V1000

Functional Safety & Safe Disable Inputs 11



We must distinguish between

YASKAWA

Yaskawa Training Cafe

- safety functions integrated into equipment
- the safety of a facility or enforcing safe practices.





Functional Safety Definition

Functional Safety is part of overall safety that depends on a system of equipment operating correctly in response to its inputs.

Directives, Standards & Laws in EU

EU formulates general safety objectives via directives.

- Directives are not binding until set into law by individual countries.
- Standards are 'legal' when published in "Official Journal of the EU" and referenced by domestic laws, ie. 'harmonized'.
- Adherence to harmonized standards confers "Presumption of Conformity".

Yaskawa Training Cafe



Presumption of Conformity

'Presumption of conformity' means that if a manufacturer has complied with the standard, then it can assume it has met the requirements of the directive.

Legal effect is reversal of the burden of proof.



16

When there is a problem: Where the manufacturer applies a standard, misconduct must be proved. Where the manufacturer has not applied a

standard, the manufacturer must prove it has acted in compliance with the directive.

SKAV

Yaskawa Training Cafe



The CE Mark

17

'CE' = 'Communauté Européenne'

- The CE mark documents that the manufacturer has considered all the EU directives relevant to the product and
- applied the appropriate conformity assessment procedures, ie. tested to the relevant standards.



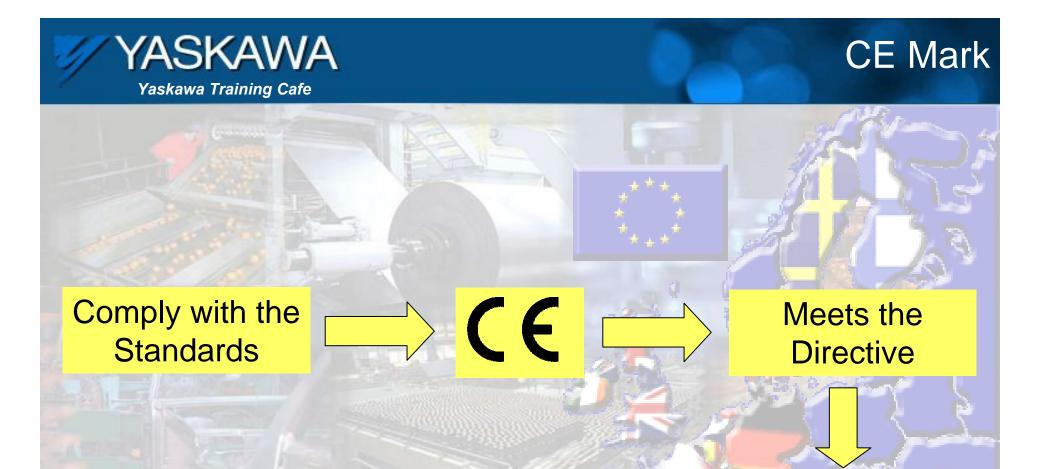
Machinery Directive covers Yaskawa Drives.

Revised Machinery Directive 2006/42/EC took effect December 29, 2009.

EU domestic laws require that machines meet the Essential Health and Safety Requirements (EHSR) defined in the Machinery Directive.

YASKAWA

Yaskawa Training Cafe



Fulfill Essential Health and Safety Requirements (EHSR)

Functional Safety & Safe Disable Inputs

19

4/22/2010



Functional Safety Systems

20

Safety is integrated into machine's functionality not just warning labels added to meet regulations

So what standards apply to meet Essential Health and Safety Requirements (EHSR)?



21

 Article 2 of Machinery Directive: An assembly of linked parts or components, at least one of which moves, and which are joined together for a specific application.

YASKAWA

Yaskawa Training Cafe



Functional Safety Standards

Was EN 954-1

Now *Either* EN (IEC) 62061 *Or* EN (ISO) 13849-1

22

Take your pick !

4/22/2010

Functional Safety & Safe Disable Inputs



What Changed

23

Old EN 954-1 defined safety categories – meet them and you are done.

New standards based on probability.
 Manufacturer must ensure safety by performing assessment calculations.



Alphabet Soup



620651

Functional Safety & Safe Disable Inputs

Incinal Safety

6

5

IEC 61800-5-2

F

24

4



Take Your Pick

 EN ISO 13849-1:2008 (Safety of Machinery -Safety-related Parts of Control Systems - General Principles for Design)
 EN (IEC) 62061:2005 (Safety of Machinery - Functional Safety of Safety-related Electrical, Electronic and Programmable Electronic Control Systems).



International

26

 IEC = International Electrotechnical Commission
 ISO = International Organization for Standardization



ISO vs. IEC

27

ISO: standardization in all fields except electrical and electronic engineering

IEC: electrical and electronic engineering standards

- Both ISO and the IEC operate according to similar rules.
- Members are national standards organizations like ANSI, DIN, etc.
- The adoption of ISO and/or IEC standards into the national collections is voluntary.
- Adoption may be complete or partial.

LEC 61508, ISO 13849-1, IEC 62061

- IEC 61508 = Functional Safety of Electrical / Electronic / Programmable Electronic (E/E/PE) Safety Related Systems.
- Seven parts of IEC 61508 were published by CENELEC in December 2001 as EN 61508
- Principles in IEC 61508 carried into both ISO 13849-1:2008 and IEC 62061:2005

YASKAV

Yaskawa Training Cafe



Differences

29

ISO 13849-1

- Any type of control
- Uses Performance Levels – PL
- PL a, b, c, d, or e
- PL a is lowest

■ *IEC* 62061

- Electrical Control
- Use Safety Integrity Levels – SIL
- SIL 1, 2, or 3
- SIL 1 is lowest,

ASKAWA Safety Related System & IEC 61508 Yaskawa Training Cafe

What is a safety-related system in the context of IEC 61508?

A safety-related system comprises everything (hardware, software and human elements) necessary to carry out one or more safety functions, where failure of the safety function would give rise to a significant increase in the risk to the safety of persons and/or the environment.

A safety-related system can comprise stand-alone equipment dedicated to perform a particular safety function (such as a fire detection system) or can be integrated into other plant or equipment (such as motor speed control in a machine tool).

3.4.1 of <u>IEC 61508-4</u> gives a formal definition.

What is Functional Safety in 61508

What is functional safety?

Yaskawa Training Cafe

- Functional safety is part of the overall safety that depends on a system or equipment operating correctly in response to its inputs. Functional safety is achieved when every specified safety function is carried out and the level of performance required of each safety function is met.
 - For example, an overtemperature protection device, using a thermal sensor in the windings of an electric motor to de-energise the motor before they can overheat, is an instance of functional safety. But providing specialised insulation to withstand high temperatures is not an instance of functional safety (although it is still an instance of safety and could protect against exactly the same hazard).

See the document <u>Functional safety and IEC 61508</u> for further details.



Similar to EN954-1 Levels B, 1, 2, 3 and 4

4/22/2010

Functional Safety & Safe Disable Inputs

32

IEC 62061 'SIL'

33



What is a safety integrity level (SIL)?

A safety integrity level is one of four levels, each corresponding to a range of target likelihood of failures of a safety function. Note that a safety integrity level is a property of a safety function rather than of a system or any part of a system.

SIL for Component

What is meant by a SILn system, subsystem or component?

- A <u>safety integrity level</u> (SIL) is not a property of a system, subsystem or component. The correct interpretation of this phrase is that the system, subsystem or component is capable of supporting safety functions with a safety integrity level up to n. This in itself is not sufficient to achieve a safety function of the required safety integrity level.
- The safety integrity level capability of a subsystem determines the highest safety integrity level that can be claimed for any safety function that uses the subsystem. For this reason, the term safety integrity level claim limit is sometimes used instead. A SILn capability or claim limit (where n is 1,2,3 or 4) is determined for each subsystem by achieving a or b below.
- The design requirements for SILn to prevent and control systematic faults in accordance with <u>IEC 61508-2</u> and <u>IEC 61508-3</u>; or
- The proven in use requirements for SILn in accordance with 7.4.7.6 to 7.4.7.10 of IEC 61508-2.
- Other information about the system, subsystem or component is also necessary to facilitate a demonstration that the required safety integrity level of the safety function in the <u>E/E/PE</u> <u>safety-related system</u> will be achieved.

YASKAWA

Yaskawa Training Cafe



Functional Safety Requirement

NOT ONLY --

- Equipment must have reliable safe construction
 - \rightarrow UL, CE, CSA, etc.
- BUT ALSO --
 - Equipment must function correctly in response to safety related inputs
 - → Functional Safety

YASKAWA Freedom from Risk of Injury

Yaskawa Training Cafe

Total freedom from risk is not achievable
Need a measurement of risk
Need an operational definition of 'safety'

4/22/2010

36



Risk Assessment

37

How safe is safe enough? To find out – do a Risk Assessment.



Functional Safety & Safe Disable Inputs YASKAWA ISO13849-1 (Successor to EN954-1)

Yaskawa Training Cafe

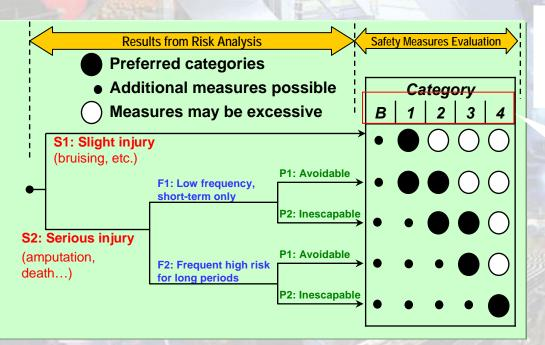
Safety-related parts of control systems Part1: General principles for design ISO13849-1, JIS B 9705

- Covers the design procedures for components related to safety in a system.
- Determines the danger level by looking at the severity of potential injury and the probability of an accident causing those injuries.
- Specifies what types of safety measures are needed for control to cover each of the five levels of danger.



Category Assessment Table

Yaskawa Training Cafe



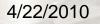
Safety Categories Based on ISO13849-1

Determines the danger level by looking at the severity of potential injury (serious injuries vs. light injuries) and the probability of an accident causing those injuries.

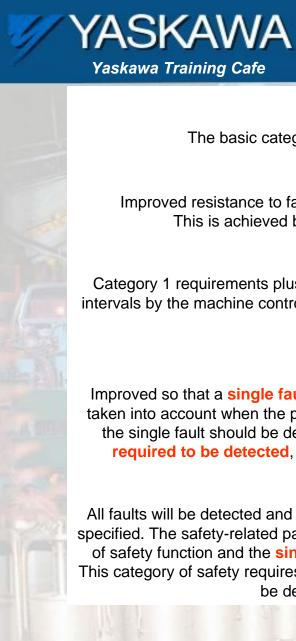
The higher the values are for B,1,2,3, and 4, the more safety measures are required.

When there is a high possibility of severe injuries, then the safety category will indicate that more comprehensive steps be taken (parts, system design) to ensure safety.

- S: Severity of injury
- F: Frequency and/or duration of exposure to the hazard
- P: Possibility of avoiding the hazard



Functional Safety & Safe Disable Inputs



EN954-1: the five categories for safetyrelated parts of control systems

Category B

The basic category -- The occurrence of a fault can lead to loss of safety function;

•Category 1

Improved resistance to faults is achieved predominantly by selection and application of components. This is achieved by using well-tried components and well-tried safety principles.

•Category 2

Category 1 requirements plus control system is designed so safety-related functions are checked at suitable intervals by the machine control system. After detection of a fault, a safe state will be maintained until the fault

has been cleared.

•Category 3

Improved so that a single fault will not lead to loss of a safety function. Common mode faults need to be taken into account when the probability of such a fault occurring is significant. Whenever reasonably practical, the single fault should be detected at or before the next demand for the safety function. All faults are not required to be detected, thus an accumulation of undetected faults could lead to hazardous situation.

•Category 4

All faults will be detected and there will the protection against an accumulation of faults which needs to be specified. The safety-related parts of the control need to be designed so the a single fault does not lead to a loss of safety function and the single fault will be detected at or before the next demand for the safety function. This category of safety requires that when faults occur the safety function is always performed and the faults will be detected in time to prevent the loss of the safety function.

4/22/2010



Reality for Yaskawa

41

The Drive is only a Component in the overall safety system

The drive's only responsibility is to respond predictably to its safety inputs – Safe Disable
 For Yaskawa V1000, A1000 drives:
 Opening Safe Disable input => Motor Coasts

EN 60204-1

- This part of IEC 60204 is applicable to the electrical equipment or parts of the electrical equipment that operate with nominal supply voltages not exceeding 1000 V for alternating current and not exceeding 1500 V for direct current, and with nominal supply frequencies not exceeding 200 Hz.
- Covers all aspects of electrical equipment and machinery in regards to control circuits, functions, devices, and safety measures, as well as documentation explaining installation, operation, and maintenance.

Yaskawa Training Cafe

YASKAWA Stop Categories & Safe Disable Input

Yaskawa Training Cafe

Electrical equipment of machines Part1: Specification for general requirements IEC standards: IEC60204-1 JIS standards: JIS B 9960-1

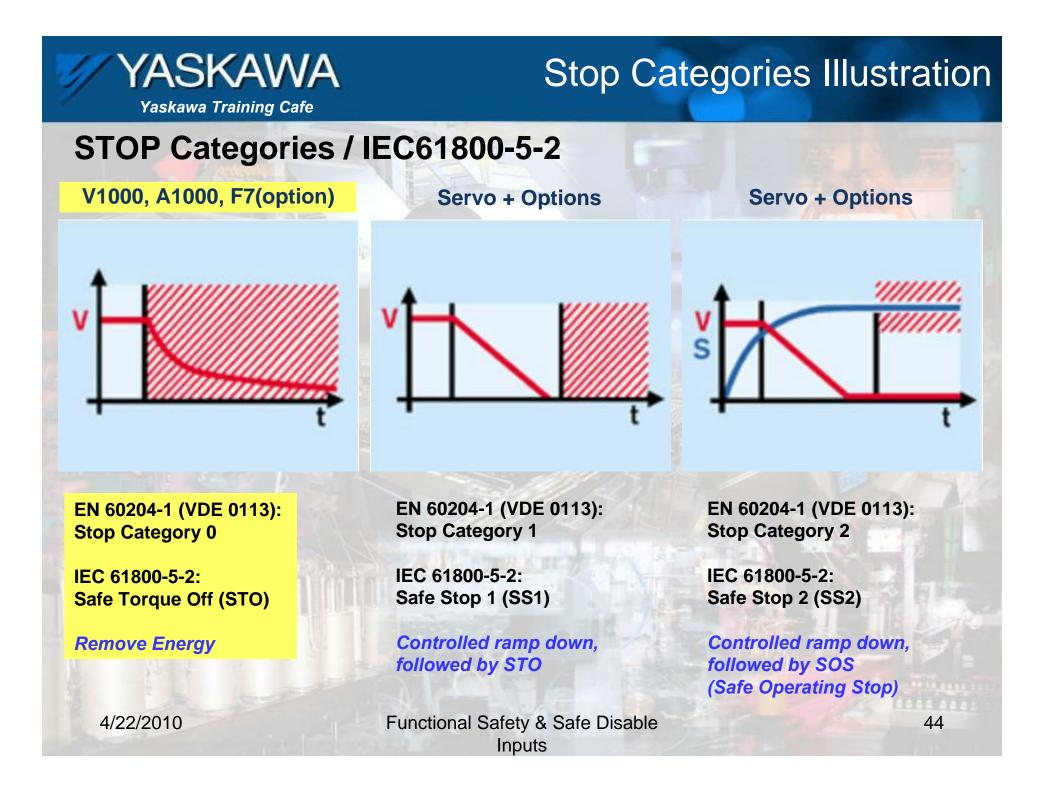
Yaskawa's Safe Disable feature satisfies both Category 0 defined in EN60204-1 (STO defined in IEC 61800-5-2) for an uncontrolled stop

and Category 3 of EN954-1.

Safe Disable can be integrated into any sequences or circuits the user has set up for machine safety.

Stop Categories

- 0 or STO: Stopping by immediate removal of power to the machine actuators (i.e., an uncontrolled stop or "coast to stop" or Safe Torque Off)
- 1 or SS1: Stopping in a controlled manner, with power made available so that the machine actuators can achieve the stop, the power removal when the stop is achieved (ramp to stop followed by STO)
- 2 or SS2: Stopping in a controlled manner, with power left available to the machine actuators (Zero Servo or SOS Safe Operating Stop)



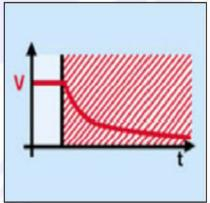
Yaskawa Training Cafe Standard on Board: EN 954-1: Safety Category 3

YASKAWA

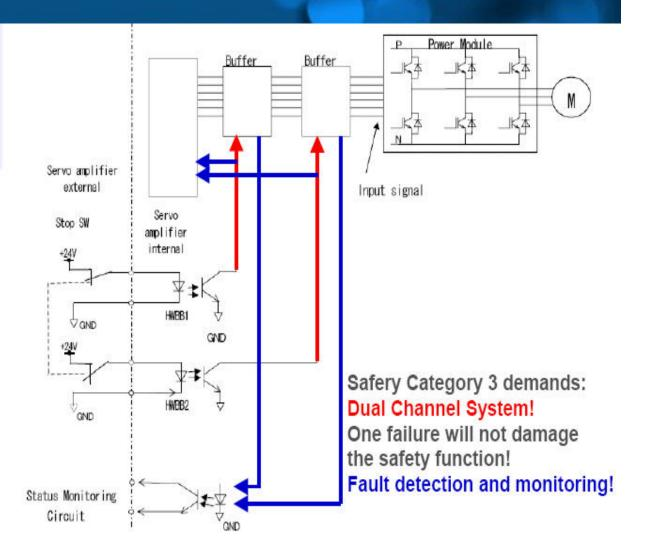
EN 60204-1 (VDE 0113): Stop Category 0

IEC 61800-5-2: Safe Torque Off (ST0)

Remove Energy!



4/22/2010



On Board Safety Function

Functional Safety & Safe Disable Inputs



Base Block

46

Why doesn't the standard baseblock multi-function input satisfy Stop 0 or STO?



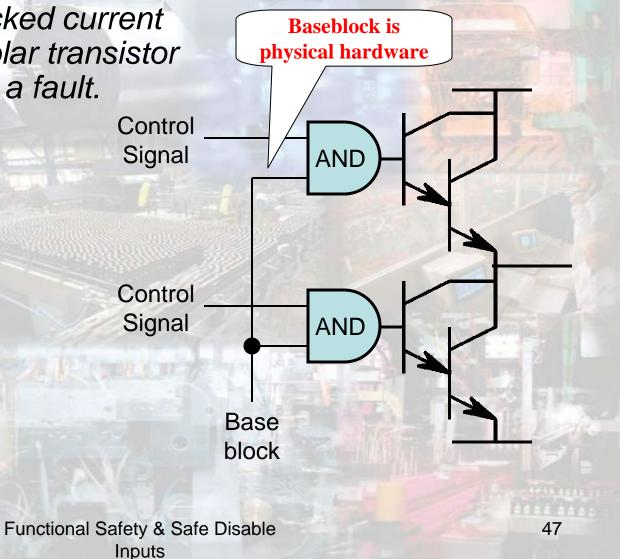
4/22/2010



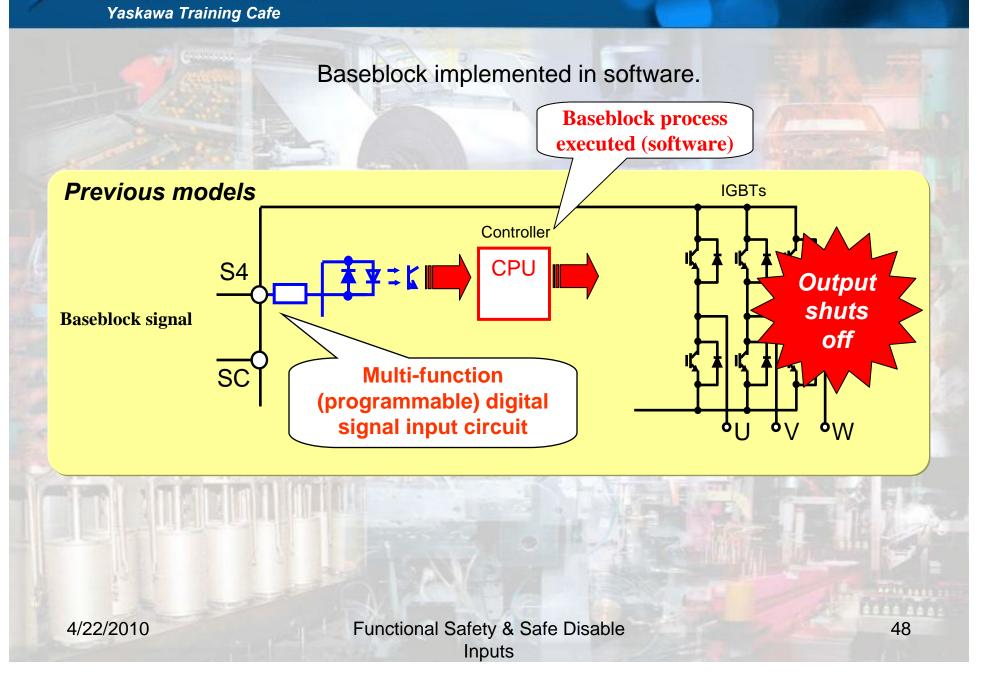
4/22/2010

Evolution of the Base Block

Originally "base block" was hardware that blocked current to the base of bipolar transistor to turn it off during a fault.



Software Base Block



YASKAWA

Issues with Software Baseblock

Safety Issues with Software Baseblock command.

- Safety can't be guaranteed for every step in the program.
 - Someone may re-program the baseblock input
 - after all, it is programmable
 - Input scan time can cause delayed response.
 - The controller could malfunction
 - Software bug.

YASKAWA

Yaskawa Training Cafe

4/22/2010

EN954-1: the five categories for safetyrelated parts of control systems

Category B

The basic category -- The occurrence of a fault can lead to loss of safety function;

•Category 1

Improved resistance to faults is achieved predominantly by selection and application of components. This is achieved by using well-tried components and well-tried safety principles.

•Category 2

Category 1 requirements plus control system is designed so safety-related functions are checked at suitable intervals by the machine control system. After detection of a fault, a safe state will be maintained until the fault

has been cleared.

•Category 3

Improved so that a **single fault will not lead to loss of a safety function**. Common mode faults need to be taken into account when the probability of such a fault occurring is significant. Whenever reasonably practical, the single fault should be detected at or before the next demand for the safety function. All faults are not required to be detected, thus an accumulation of undetected faults could lead to hazardous situation.

Category 4

All faults will be detected and there will the protection against an accumulation of faults which needs to be specified. The safety-related parts of the control need to be designed so the a single fault does not lead to a loss of safety function and the single fault will be detected at or before the next demand for the safety function. This category of safety requires that when faults occur the safety function is always performed and the faults will be detected in time to prevent the loss of the safety function.

4/22/2010

YASKAWA

Yaskawa Training Cafe

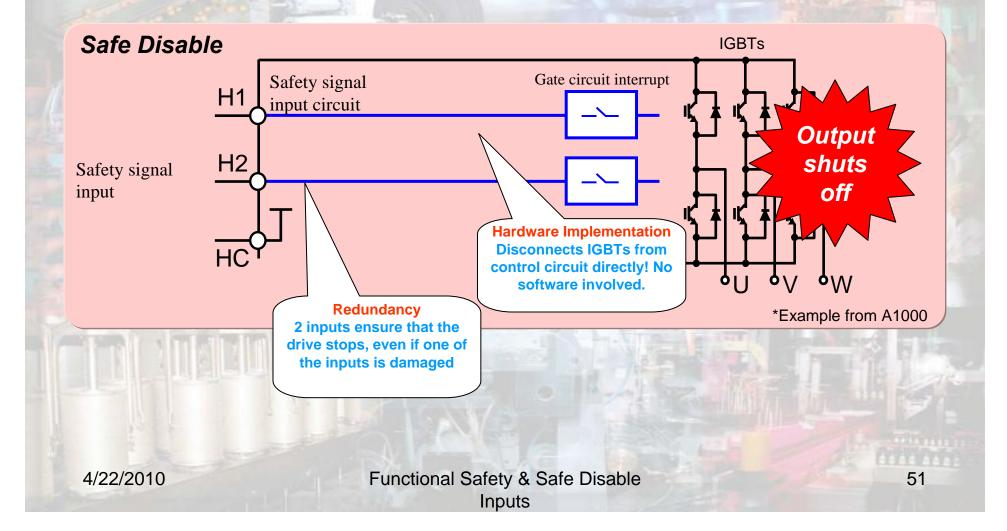
Functional Safety & Safe Disable Inputs

Safe Disable (Safe Torque off)

Back to hardware base block.

YASKAWA

Yaskawa Training Cafe



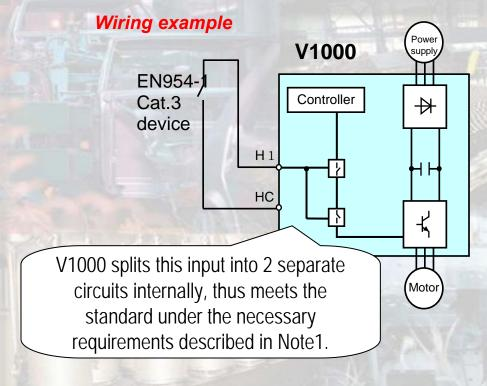
Safe Disable in V1000

Safe Disable is triggered as soon as the current between terminals H1 and HC is interrupted.

Triggering Safe Disable blocks signals to the output transistors in accordance with safety standards.

Power to the motor is cut off, and the motor coasts.

The operator display reads "Hbb" to indicate that Safe Disable has been activated. Safe Disable can be used with both induction motors and synchronous PM motors.



YASKAWA

Yaskawa Training Cafe

*Note that output is shut off within 1 ms.

- To use the Safe Disable input function, remove the short between H1 and HC (a temporary jumper is placed between the two terminals for shipping).
- A safety switch or other components for safety that ranks above Cat. 3 in EN954-1 can be added to terminals HC and H1.

Note 1

Any enclosures must at least satisfy protective levels defined in IP54.

Remove the jumper from terminals used for Safe Disable.

52

4/22/2010

Functional Safety & Safe Disable Inputs

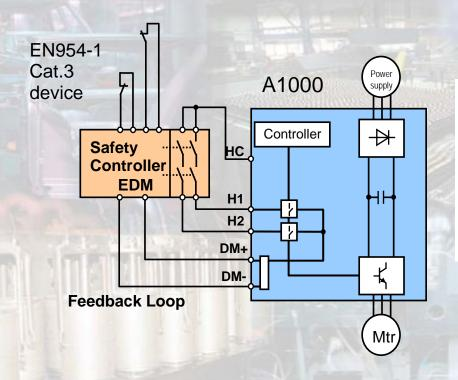


A1000 has two Safe Disable input terminals and a single monitor output terminal. Safe Disable is triggered by interrupting current to terminal H1 or H2 from HC. Output DM notifies external devices that the Safe Disable feature has been triggered. The user can therefore expand drive capability by adding a device with an External Device Monitor (EDM) input.

Wiring example

YASKAWA

Yaskawa Training Cafe



To use the Safe Disable input function, remove the short between H1/H2 and HC (a temporary jumper is placed between these terminals for shipping).

A safety switch or safety components that rank above Cat. 3 in EN954-1 can be added to terminals HC and H1 & H2.

Never short the terminals used for Safe Disable.

4/22/2010

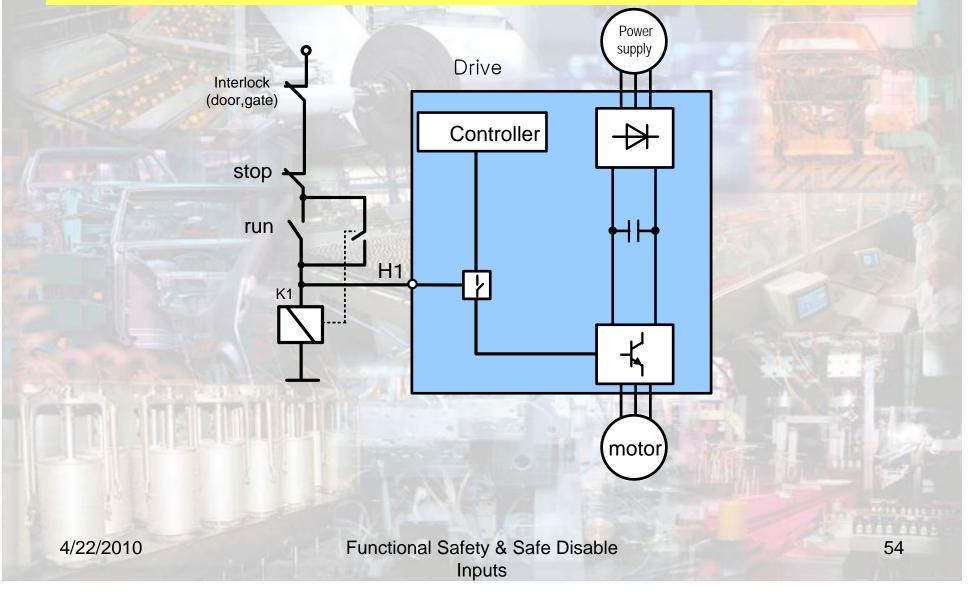
Functional Safety & Safe Disable Inputs



Yaskawa Training Cafe

YASKAWA

Run/stop with use of well tried components and safety principles

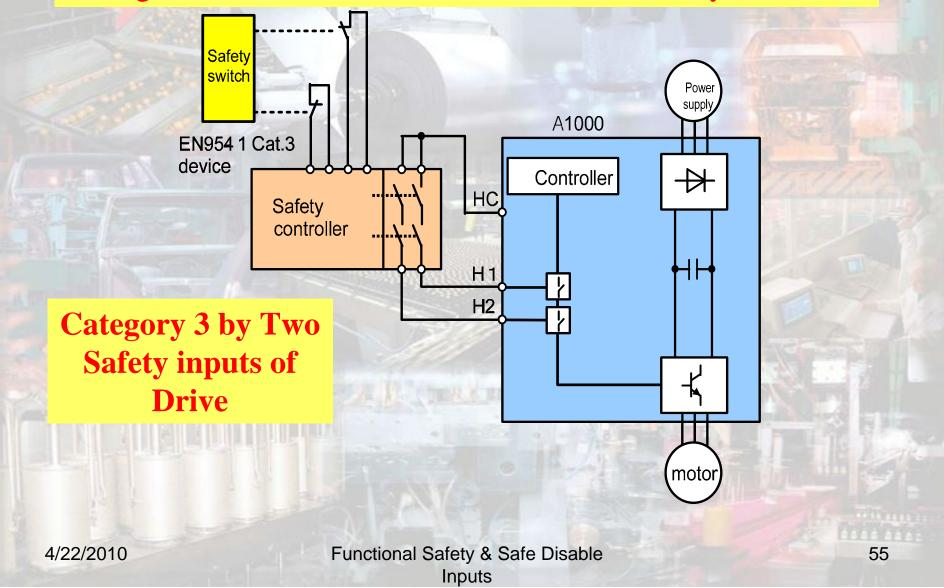


Category 3 Safe Disable

Yaskawa Training Cafe

YASKAWA

Single fault must not lead to the loss of the safety function





Lift Example

Motor

The benefits of the Safe Disable feature differ by the type of application, as safety requirements vary by the type of machinery.

The two contactors on the output side can be reduced to a single switch.

Note that a safety switch in compliance with EN954-1 Cat. 3 is required.

AC

Drive

No longer needed

Lift application

EN81-3: Safety regulations for lift applications (Part 3: Industrial hydraulic lifts)

EN954-1

Cat.3

device

EN115: Safety standards for escalator and moving walkway installations EN201: Engineering safety requirements for the design and construction of plastic and rubber injections molding applications.





57

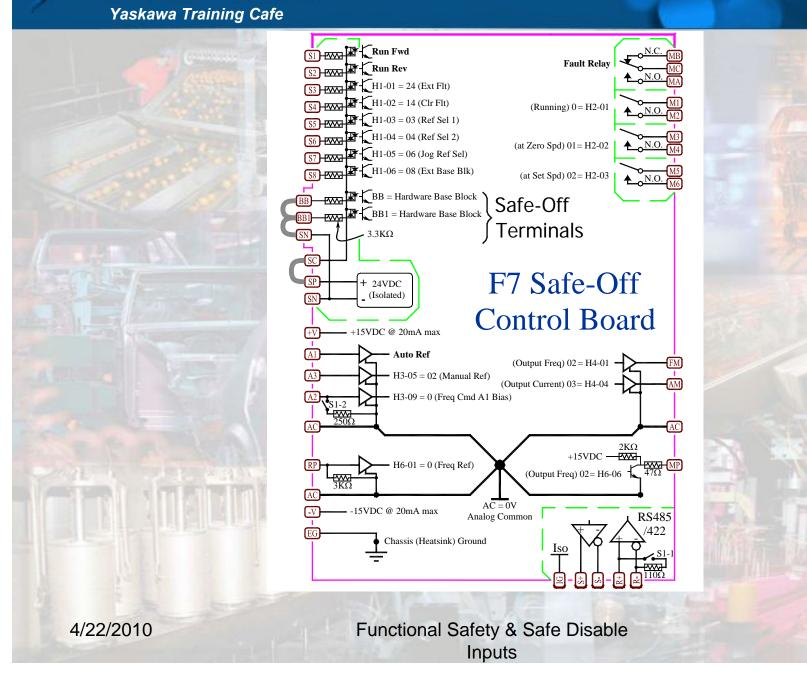
For the customer who just can't wait for the A1000
 Special F7 with Safe Disable
 Requires special Control Board & special I/O Board



Functional Safety & Safe Disable Inputs

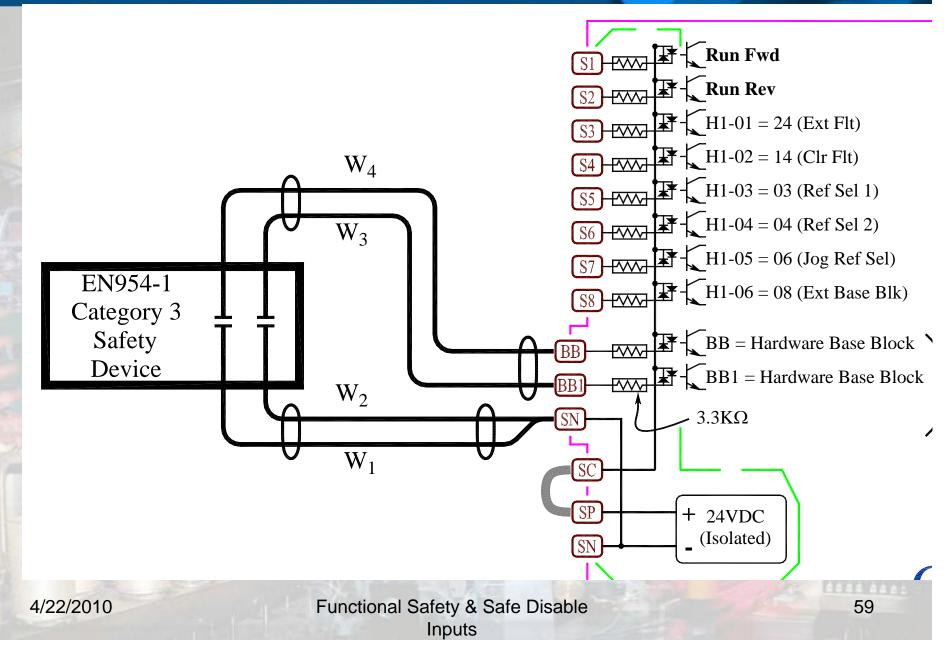


F7 Option





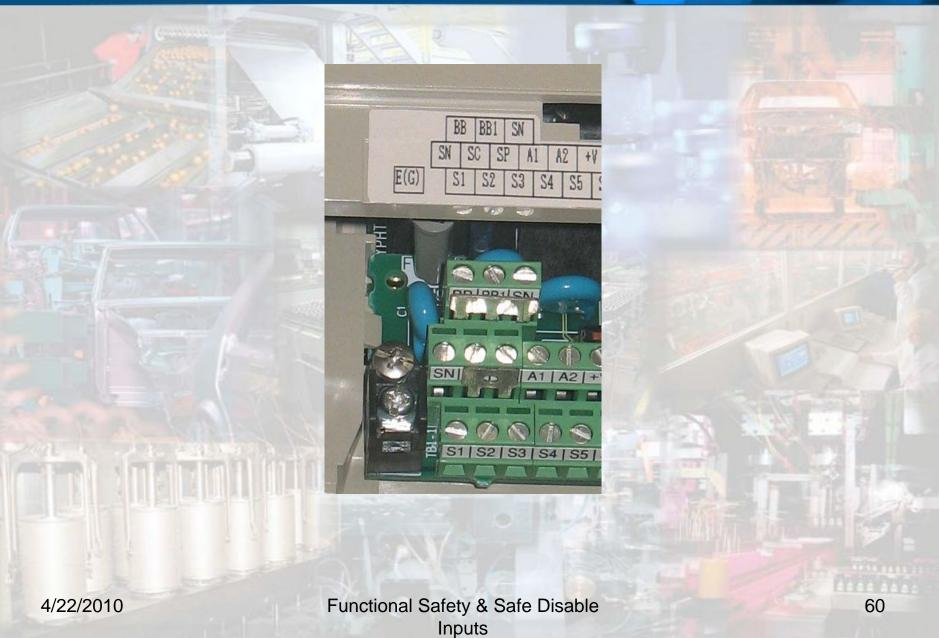
F7 Wiring





F7 Physical Terminals

Yaskawa Training Cafe





61



Functional Safety

- Remember
 - A Drive is only a Component in the Safety System.
 - Its only responsibility is to turn off the motor when a Safe-Disable input is opened.